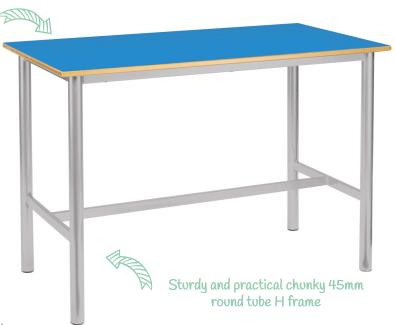
Craft Table: Premium H Frame



Solid 18mm MDF tops with a high pressure laminate



Choose Your Table

Perfect for art, food technology, science and

craft environments

SIZE (LXW)	MDF EDGE CODE	DURAFORM EDGE CODE	TRESPA CODE
1200 x 600mm	PRCRAFT-126-MD	PRCRAFT-126-PS	PRCRAFT-126-TRES
1200 x 750mm	PRCRAFT-127-MD	PRCRAFT-127-PS	PRCRAFT-127-TRES
1500 x 750mm	PRCRAFT-157-MD	PRCRAFT-157-PS	PRCRAFT-157-TRES

2 Choose Your Table Height

HE	GHT
760)mm
800)mm
850)mm
900)mm
950)mm

3 Choose Your Laminate Top Colour

Al Ailsa BH Beech BL Blue	LG Light Grey	OK Oak	SLG Slate Grey	WH White
---------------------------	----------------------	---------------	--------------------------	-----------------

Trespa Top Colours


SPIB SPPG Speckled SPPB Speckled SPWH Speckled Icey Blue Pastel Grey Powder Blue Speckled White	TRWH White	
---	----------------------	--

Choose Your Frame Colour

1000mm



5 Choose Your Edge Style:



*Non-returnable.



End Of Life Recycling Suggestions

All Metalliform products can be disassembled into their component parts (Wood, Metal & Plastic) and responsibly recycled through specialist service providers.



Packaging Details

All legs are paper wrapped and the top is covered in a cardboard wrap.



Important Ordering Information

When ordering please state: Table shape, code, height, size, quantity, laminate colour, frame colour and edge style.



Delivery Times

Our standard delivery time is 4 weeks. During School summer holidays our turnaround times will extend.



Care & Maintenance

The frame and top connection should be checked every six months. The feet should be checked periodically and replaced as and when required. Clean periodically with a non-abrasive cleaner and a warm damp cloth.













Craft Tables: Crushed Bent & Fully Welded



Crushed Bent



Fully Welded









Choose Your Table Shape

TABLE STYLE	SIZE (LXW)	MDF EDGE CODE	DURAFORM EDGE CODE	TRESPA CODE
Crushed Bent	1200 x 600mm	CBCRAFT-126-MD	CBCRAFT-126-PS	CBCRAFT-126-TRES
Crushed Bent	1200 x 750mm	CBCRAFT-127-MD	CBCRAFT-127-PS	CBCRAFT-127-TRES
Crushed Bent	1500 x 750mm	CBCRAFT-157-MD	CBCRAFT-157-PS	CBCRAFT-157-TRES
Fully Welded	1200 x 600mm	CRAFT-126-MD	CRAFT-126-PS	CRAFT-126-TRES
Fully Welded	1200 x 750mm	CRAFT-127-MD	CRAFT-127-PS	CRAFT-127-TRES
Fully Welded	1500 x 750mm	CRAFT-157-MD	CRAFT-157-PS	CRAFT-157-TRES

2 Choose Your Table Height

3 Choose Your Laminate Top Colour

HEIGHT
760mm
800mm
850mm
900mm
950mm
1000mm

Al Ailsa BH Beech	BL Blue	LG Light Grey	OK Oak	SLG Slate Grey	WH White


Trespa Top Colours

	1			
SPIE	SPPG Speckled cey Blue Pastel Grey	SPPB Speckled	SPWH	TRWH
Speckled lo	cey Blue Pastel Grey	Powder Blue	Speckled White	White

Choose Your Frame Colour



5 Choose Your Edge Style:



*Non-returnable.



End Of Life Recycling Suggestions

All Metalliform products can be disassembled into their component parts (Wood, Metal & Plastic) and responsibly recycled through specialist service providers.



Packaging Details

All legs are paper wrapped and the top is covered in a cardboard wrap.



Important Ordering Information

When ordering please state: Table shape, code, height, size, quantity, laminate colour, frame colour and edge style.



Delivery Times

Our standard delivery time is 4 weeks. During School summer holidays our turnaround time will extend.



Care & Maintenance

The frame and top connection should be checked every six months. The feet should be checked periodically and replaced as and when required. Clean periodically with a non-abrasive cleaner and a warm damp cloth.









